

CIN: L65190MH2004GOI148838

आईडीबीआई बैंक लिमिटेड पंजीकृत कार्यालय : आईडीबीआई रॉवर, डब्ल्पूटीसी कॉम्प्लेक्स, कफ परेड, सुंबई - 400 005. टेलिफोन : (+91 22) 6655 3355, 2218 9111 फेक्स : (+91 22) 2218 0411 वेबसाइट : www.ldbl.com IDBI Bank Limited Regd. Office : IDBI Tower. WTC Complex, Cuffe Parade, Mumbai - 400 005. TEL.: (+91 22) 6655 3355, 2218 9111 FAX : (+91 22) 2218 0411 Website : www.idbi.com

06 जनवरी 2021

The Manager (Listing)	The Manager (Listing)
BSE Ltd.,	National Stock Exchange of India Ltd.,
25th Floor, Phiroze Jeejeebhoy Towers,	Exchange Plaza, 5th Floor,
Dalal Street, Fort,	Plot No. C/1, G Block,
Mumbai - 400 001	Bandra Kurla Complex, Bandra(E),
	Mumbai – 400 051

Dear Sir,

Shareholding Pattern of IDBI Bank Ltd. – Quarter ended December 31, 2020

In terms of Regulation 31(1) (b) of SEBI (Listing Obligations and Disclosure Requirements) Regulations, 2015, we forward herewith shareholding pattern of IDBI Bank limited as on December 31, 2020.

Kindly acknowledge receipt and take the above on record.

भवदीय, कृते आईडीबीआई बैंक लिमिटेड

पिट्रियामी 6/01/2024 [पवन अग्रवाल]

नवन अग्रवाल] कंपनी सचिव @

संलग्नः उपर्युक्त

Format of Holding of Specified securities

1.	Name of Listed Entity:IDBI BANK LIMITED
----	---

2. Scrip Code/Name of Scrip/Class of Security:500116,IDBI,EQUITY SHARES

3. Share Holding Pattern Filed under: Reg. 31(1)(a)/Reg.31(1)(b)/Reg.31(1)(c)

a. if under 31(1)(b) then indicate the report for quarter ending 31/12/2020

b. if under 31(1)(c) then indicate date of allotment/extinguishment

Declaration : The Listed entity is required to submit the following declaration to the extent of submission of information:

	Particulars	YES*	NO*
а	Whether the Listed Entity has issued any partly paid up shares		NO
b	Whether the Listed Entity has issued any Convertible Securities or Warrants?		NO
С	Whether the Listed Entity has any shares against which depository receipts are issued?		NO
d	Whether the Listed Entity has any shares in locked-in?	Yes	
е	Whether any shares held by promoters are pledge or otherwise encumbered?		NO

*if the Listed Entity selectes the option 'NO' for the questions above, the columns for the partly paid up shares, Outstanding Convertible Securities/Warrants, depository receipts, locked-in shares, No of shares pledged or otherwise encumbered by promoters, as applicable, shall not be displayed at the time of dissemination on the Stock Exchange website. Also wherever there is 'No' declared by Listed entity in above table the values will be considered as 'Zero' by default on submission of the format of holding of specified securities.

The tabular format for disclosure of holding of specified securities is as follows:



5

4.

Table I - Summary Statement holding of specified securities

•

.

Categor Y		Sharehol	No of fully paid up equity shares held	No of Partly paid-up equity shares held		Total No of Shares Held (VII) = (IV)+(V)+(VI)	Shareholding as a % of total no of shares (As a % of (A+B+C2))	Number of Voting R	ights held	in each class of secu	rities	No of Shares Underlying Outstanding converttible securities (Including	Shareholding as a % assuming full conversion of convertible Securities (as a percentage of	Number of Loc Shares		Number pledged otherwis encumb	e	Number of shares belo dematerial form
												Warrants)	diluted share capital)					
								No c	of Voting F	lights	Total as a			No.	As a % of	No.	Asa%o	£]
								Class X	Class Y	Total						1		
(1)	(11)	(11)	(IV)	(V)	(VI)	(Vil)	(VIII)		. (IX)		(X)	(XI)	(XII)		1	(XIII)	ĮXIV
(A)	Promoter & Promoter Group	2	10183974842	. C) (10183974842	94.71	10183974842		0 1018397484	2 94.71	1	94.71	4900987146	48.12		20 01	ນ] 10183
(B)	Public	428978	568427333	(C) (568427333	5.29	568427333		0 56842733	3 5.29	[·	5.29	0 0	0.00	NA	NA	558
(C)	Non Promoter-Non Public															1		
(C1)	5hares underlying DRs	0	0	() (0 0	NA	0		0	0 0.00	1	DNA	0	0.00	NA	NA	1
(C2)	Shares held by Employes Trusts	0	0) () () C	0.00	0	1	0	0 0.00		0.00) 0	0.00	NA	NA	1
																		1
	Total:	428980	10752402175) (10752402175	100.00	10752402175		0 1075240217	5 100.00		0 100.00	4900987246	45.58		Q 01	0 10742






Table II - Statement showing shareholding pattern of the Promoter and Promoter Group

•

Category	Category & Name of the Shareholder	PAN	No of Shareholders	No of fully paid up equity shares held		No of Shares Underlying Depository Receipts		Shareholdi ng as a % of total no of shares (calculated as per SCRR, 1957 (VIII) As a % of (A+B+C2	Number of Voting Rig	hts held in e	each class of securitie	15	No of Shares Underlying Outstanding convertible securities (including Warrants)	Shareholding as a % assuming full conversion of convertible Securities (as a percentage of diluted share (apital) (VII)+(X) As a % of (A+B+C2)				ise encumbered	Number of et shares held i dematerialize form
									No	of Voting Rig	ghts	Total as a % of				As a % of total	No.	As a % of total Shares held	
									Class X	Class Y	Total	1			1				
· · · · · ·	(1)	(11)	(00)	(1V)	M	(Vi)	(VII)	(VIII)		(6)			(X)	(XI)	(Xil	,	Í	(X01)	(XIV)
(1)	Indian			<u></u>	1		1.57			1	T T	<u></u>			1			1	
(a)	Individuals/Hindu undivided Family			0 0	1)	0 0	0,00		0	0 0	0.00		0.00		0.00		0 0.00	
(b)	Central Government/State Government(s)			1 4889871903			0 4889871903	45.48	4889871903		4889871903	45.48	3 1	0 45.48	2005135620	41.01		0 0.00	4889
	PRESIDENT OF INDIA	ZZZZZ9999Z		4889871903			0 4889871903	45.48	4889871903	. 0	4889871903	3 45.48	3 1	0 45.48	2005135620	41.01		0.00	48891
(c)	Financial Institutions/Banks			1 5294102939) (0 5294102939	49.24	5294102939	0 0	5294102939	49.24	1	0 49.24	2895851526			0 0.00	5294
	LIC OF INDIA	AAACL0582H		1 5294102939			0 5294102939	49.24	529410293	0 0	5294102939	49.24	1 1	0 49.24	2895851526			0] 0.00	5294
(d)	Any Other			0 0) (0 0	0.00				0.00		0.00) C	0.00		0 0.00	
	Sub-Total (A)(1)			2 10183974842	2 0		0 10183974842	94.71	10183974842	2 0	10183974842	2 94.71	L I	94.71	4900987146	48.12		0.00	10183
(2)	Foreign														1	1			1
(a)	Individuals (Non-Resident Individuals/Foreig	gn Individuals		0 0		0	0 0	0.00			0 0	0.00		0.00		0.00		0 0.00	
(b)	Government	r		0 0)	0 0	0.00				0.00		0.00		0.00		0.00	
(c)	Institutions			0 0			0 0	0.00		<u>) c</u>	<u>)</u> (0.00	<u>)</u>	0.00		0.00		0 0.00	2
									-			<u> </u>	1						
(d)	Foreign Portfolio Investor			0 0)	0 0	0.00		<u> </u>	0 0	0.00	2	0.00	0 0	0.00	·	0 0.00	2
						1													
(e) (Any Other			o () (0	o 0	0.00			D (0.00	ו	0.00	0 0	0.00	-	0 0.00)
				1				<u> </u>									ļ		
	Sub-Total (A)(2)			0 0	u (D	0 0	0.00		0 0	0 0	0.00		0.00		0.00		0 0.00	
	Total Shareholding of Promoter and Promo	oter Group (A)=(A)(1)+(A)(2)		2 10183974842	2	ו	0 10183974842	94.71	1018397484	21 0	10183974842	2 94.73	1	94.71	4900987146	48.12	I	0 0.00	10183



.




Table III - Statement showing shareholding pattern of the Public shareholder

. .

Category	Category & Name of the Shareholder	PAN	No of Shareholders	No of fully pald up equity shares held		No of Shares Underlying Depository Receipts	Totai No of Shares Held (IV+V+V1)	Shareholdin g as a % of total no of shares (A+B+C2)	Number of Voting F				No of Shares Underlying Outstanding converttible securities (including Warrants)	Shareholding as a % assuming full conversion of convertible Securities (as a percentage of diluted share capital)	Shares		otherwise (Shares pledged o encumbered	equit heid dema form
									No	of Voting Rig		Total as a % of (A+B+C)			No.	As a % of total Share held	No.	As a % of total Shares held	
							1		Class X	Class Y	Total								
1	(1)	(ii)	(111)	(IV)	(V)	(VI)	(VII)	(VIII)		(1	0		(X)	(XI)		(XII)	_	(XIII)	
(1)	Institutions																		
(a)	Mutual Funds		6	6772748		· · · · · · · · · · · · · · · · · · ·	0 6772748			3	6772748	0.06		0.0			0 NA		
(b)	Venture Capital Funds		0	0	0	2	<u>o c</u>	0.00				0.00		-			DNA	NA	—
(c)	Alternate Investment Funds		0	0		<u>1</u>		0.00				0.00		0.0			D NA D NA	NA	
(d)	Foreign Venture Capital investors		10	37086860		<u>/</u>	0 37086860	0.00		,	37086860	0.00		0.0				NA NA	
(e)	Foreign Portfolio Investors Financial Institutions/Banks	-	32				0 264764979				264764979	2.46		2.4					
(g)	Insurance Companies		32	12778869			0 264764975				12778869			0 2.4	_		0 NA	NA NA	
(h)	Provident Funds/Pension Funds			12//0009				0.12			12//0009	0.12		0.1			DINA	NA	
	Any Other					·	<u> </u>	/ <u> </u>		/	·	0.00		0.0		0.0			
<u> </u>	Qualified Institutional Buyer	-		22285758			0 22285758	3 0.21	22285758		22285758	0.21		0.2	1	0 00	ONA	NA	
	Sub Total (8)(1)		55				0 343689214				343689214			3.2			DINA	NA	
(2)	Central Government/State Government(s)/Pres	ident of India		0	c		0 0	0.00	1		0 0	0.00		0.0			OINA	NA	
	Sub Total (B)(2)		0	0				0.00				0.00		0.0			DINA	NA	
	Non-Institutions		· · · · · · · · · · · · · · · · · · ·		•	1	· · · · · ·		··	· · · · ·		0.00	··						
	i.Individual shareholders holding nominal share	capital up to	415737	151774545	(2	0 151774545	5 1.41	151774545	1	151774545	1.41		1.4	1	0 0.0	ONA	NA	+
	ii.individual shareholders holding nominal share			31623095		2	0 31623095				31623095	0.29		0.2			ONA	NA	+
		1				· · · · · · · · · · · · · · · · · · ·													1
(b)	NBFCs Registered with RBI		2	5745)	0 5745	5 0.00	5745	5	5745	0.00		0.0	0	0.0	ONA	NA	
(c)	Employee Trusts		C	0		2	0 0	0.00	o c		o c	0.00		0.0	0	0 0.0	ONA	NA	
(d)	Overseas Depositories (Holding DRs)(Balancing	figure)	C	0	0		0 0	0.00)	0 0	0.00	(0.0	0	0.0	0 NA	NA	
(e)	Any Other							1											
	TRUSTS .		45	330500	(C	2	0 330500	0.00	330500		330500	0.00		0.0	0	0.0	0 NA	NA	
	NON RESIDENT INDIANS	1	4356	5212021	(2	0 5212021	1 0.05	5 5212021	L I	5212021	0.05	(0.0	5	0,0	0 NA	NA	-
	CLEARING MEMBERS		205	8307725	(0 8307725	5 0.08	8 8307725	5	8307725	0.08	(0.0	8	0.0	0 NA	NA	
	DIRECTORS		2	28600	(0 28600	0.00	28600		28600	0.00		0.0	0		ONA	NA	
1	SOCIETIES		6	28160			0 28160	0.00			28160	0.00		0.0	0	0 0.0	0 NA	NA	
	NRI NON-REPATRIATION		1306				0 1363465	5 0.0:			1363465	0.01		0.0	1		0 NA	NA	
	BODIES CORPORATES		1302				0 15189800		the second second second second		D 15189800			0 0.1	4	0 0.0	0 NA	NA	
	IEPF		1	4960019			0 4960019				4960019			0.0			0 NA	NA	
	HUF		5402	5914444		2	0 5914444	4 0.06	5 5914444	1	5914444	0,06		0.0	6		0 NA	NA	
	5ub Total (B)(3)		428923	224738119		0	0 224738119				0 224738119			0 2.0		0 0.0			
	Total Public Shareholding (B) = (B)(1)+(B)(2)+(B	3)(3)	428978	568427333	(ו	0 568427333	3 5.29	568427333	3	568427333	5.29		5.2	9	0 0.0	ol		






Table IV - Statement showing shareholding pattern of the Non Promoter - Non Public Shareholder

Category	Category & Name of the Shareholder	PAN	No of Shareholders	No of fully paid up equity shares held		No of Shares Underlying Depository Receipts	Total No of Shares Held (IV+V+VI)	Shareholdin g as a % of total no of shares (A+B+C2)		oting Rights f	neid in each c		No of Shares Underlying Outstanding converttible securities (including Warrants)	conversion of convertible	Number of L Shares	ocked in	Number of S otherwise er		Number of equity shares heid in dematerialized form
									Nc	of Voting Rig		Total as a % of (A+B+C)			No.	As a % of total Shares held		As a % of total Shares heid	
									Class X	Class Y	Totai					1			
	(1)	(11)	(111)	(IV)	(V)	(VI)	(Vii)	(VIII)			X)		(X)	(XI)	0	XII)		(XIII)	(XIV)
	Custodian/DR Holder		1117					0 0.00	0	0		0.00	(0.00		0.00	NA	NA	(
(1)	Employee Benefit Trust (under SEBI(Share based Employee Benefit) Regulations 2014)			o0) ()	0 0.00		c	C	0.00		0.00	<u> </u>	0.00	NA	NA	<u>(</u>
	Total Non-Promoter-Non Public Shareholding	 C) = {C)(1}+(C		0 0	() (0 0.00	0	0	с С	0.00		0.0		0.00			



ι.

•

•



Details of the shareholders acting as persons in Concert including their Shareholding:										
Name of Shareholder	Name of PAC	No of shares	Holding%							
Life Insurance Corporation of India	LIC & Associates	5294102939	49.24							
Total:		5294102939	49.24							



Details of Shares which remain unclaimed may be given hear along with details such as number								
No of Shareholders	No of shares							
19	3760							

