<u>Customs Duty ePayment Demo (Joint Authorisation)</u>

Access <u>www.idbi.co.in</u> click Pan India Customs Duty or you may also access the following link directly for Customs Duty e-Payment

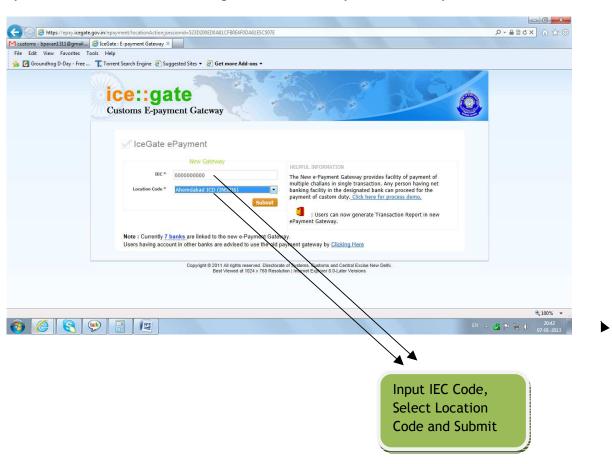
https://epay.icegate.gov.in/epayment/locationAction; jsessionid=523D200ED0A61CFB0 E4F0DA61E5C507E



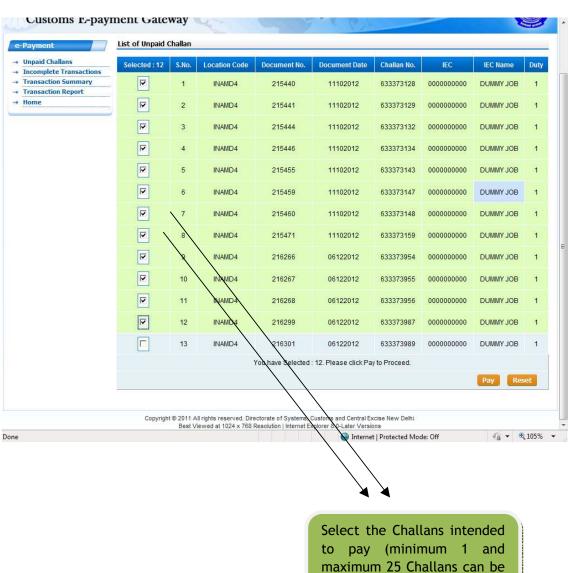
Click Pan India Customs

Clicking the link as above will re-direct to the Disclaimer webpage with "Yes" and "No" buttons. After reading the disclaimer, customer may click "Yes" to proceed for e-Payment through icegate Customs e-Payment Gateway.

System redirects the user to icegate Customs e-Payment Gateway

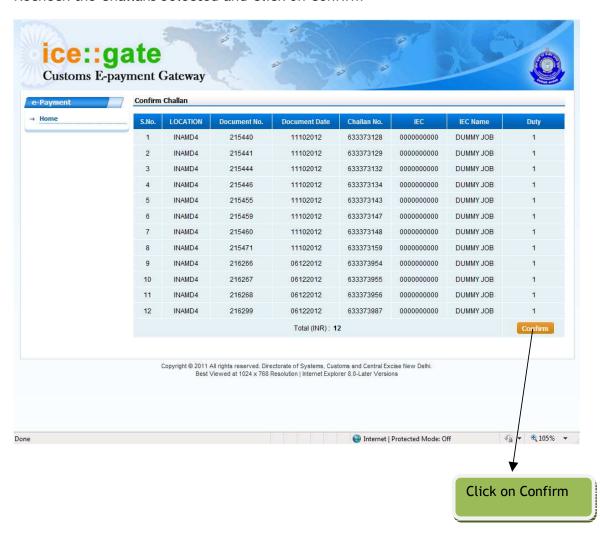


Icegate Customs e-Payment Gateway displays all list of Unpaid Challans of Selected Location Code

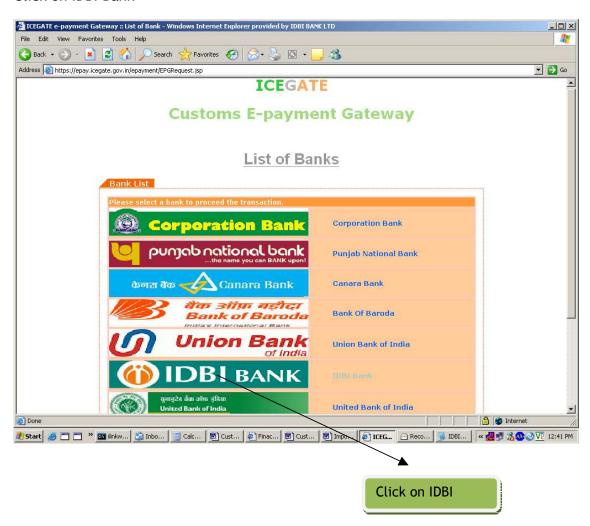


selected) and click on Pay

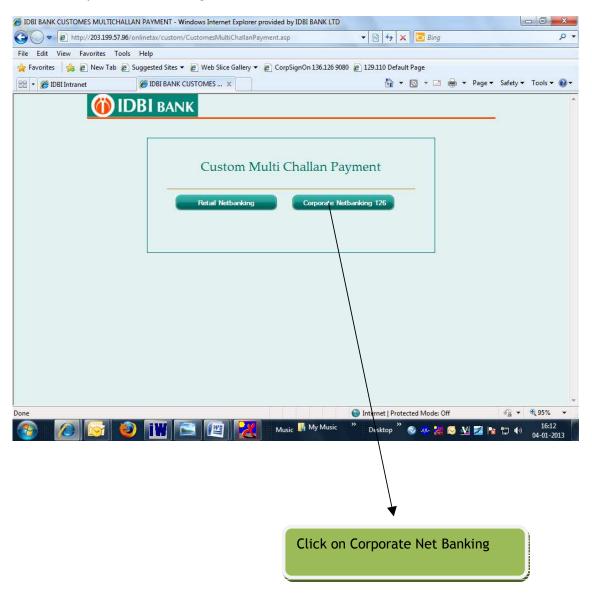
Recheck the Challans Selected and Click on Confirm



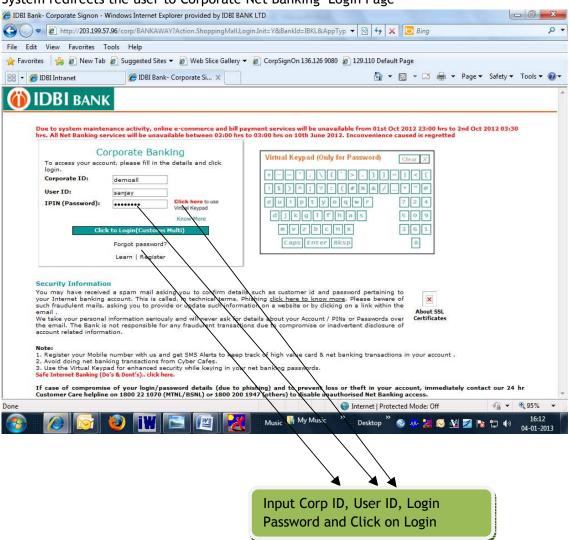
Click on IDBI Bank



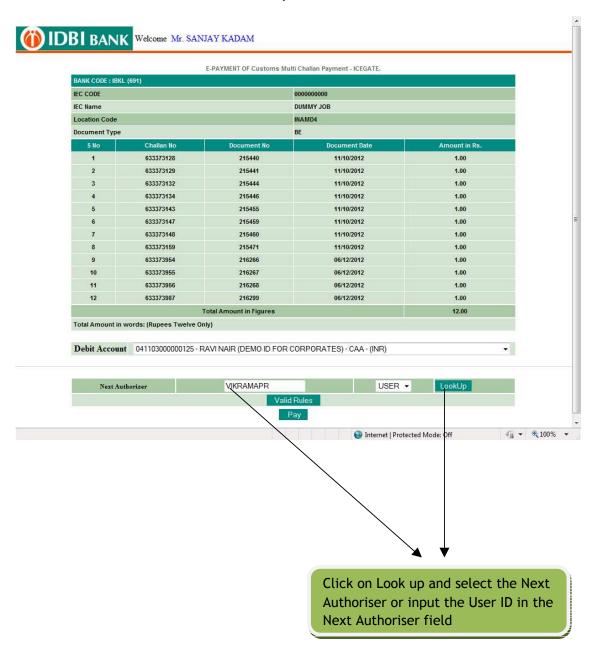
Click on Corporate Net Banking



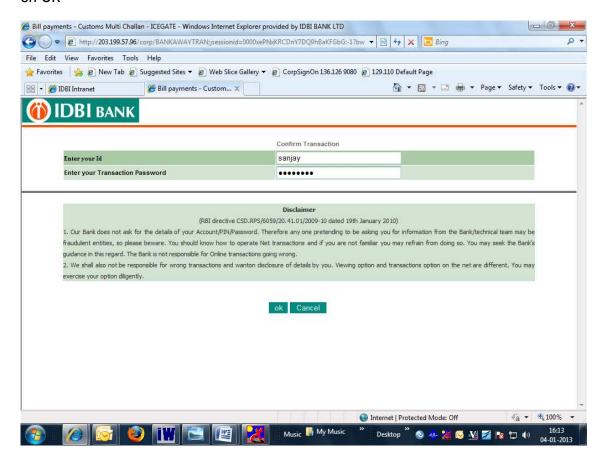
System redirects the user to Corporate Net Banking Login Page



Select the Next Authorisor from the Look up option else input the Next Authoriser User ID in the Next authorisor field and click on Pay



Confirm the Transaction by inputting your User ID, Transaction Password and Click on OK



After validating the User ID and Password System displays the the request message will be displayed on the screen: Take the printout for verfication of the challan by the approver.



Note:

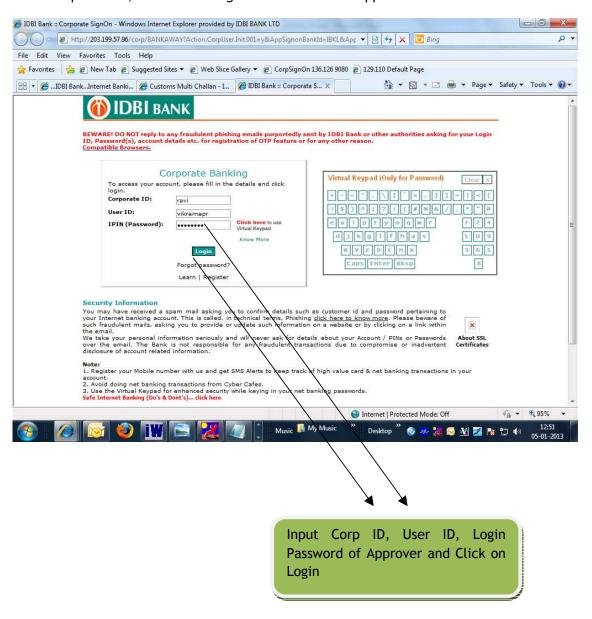
Even though the enterer uses the transaction password, the account is not debited. The Transaction will be completed and the account will be debited only after the final authoriser approves the transaction.

For Authorisation pls follow the steps as shown below:

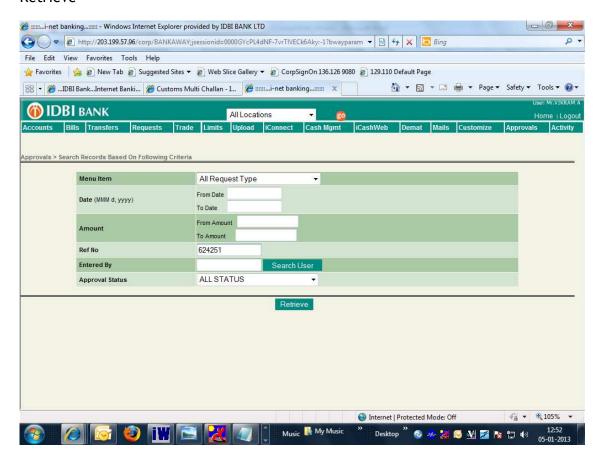
Logon to the IDBI Bank website accesing the URL www.idbi.com and Select Corporate Net Banking from the drop down menu as indicated



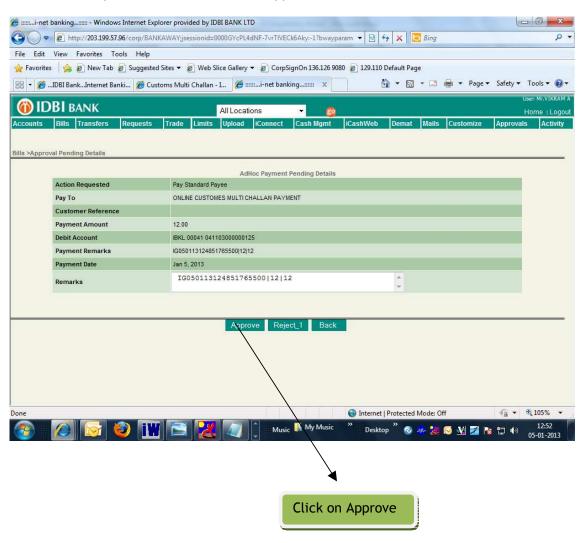
Enter Corporate ID, User ID and Login Passwords of the Approver



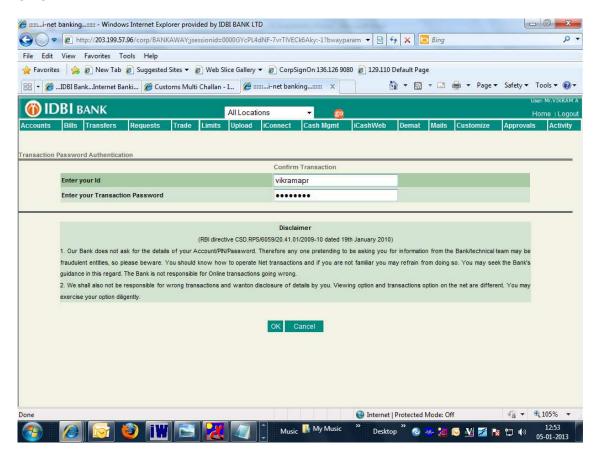
Click on the Approvals. Input the Ref No or transaction amount and click on Retrieve



Recheck the Payment details and Click on Approve

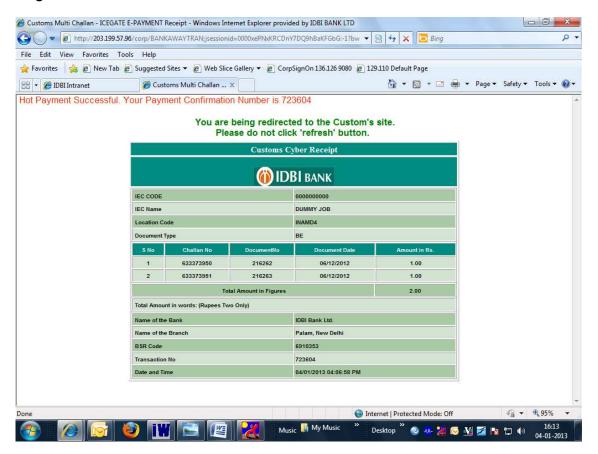


Confirm the Transaction by inputting your User ID, Transaction Password and Click on OK



System displays Hot Payment Successful message and redirects the user to icegate ePayment gateway for completion of the transaction. Please do not click refresh or back button. Print out of the Cyber Receipt should be taken from the below mentioned path after completion of the transaction at icegate:

IDBI Internet Banking Login → Click on Bills option → Online Tax Payments → Customs View / Print Customs Multiple Challan Payments → input any one parameter and click on get details



Troubleshooting: Points to check before initiating e-Payment:

- a) Customer should have Login id, login password and transaction passwords for inet banking.
- b) In case of the passwords are received newly before initiating any transactions, passwords both Login and Transactions are to be changed. At the time of change in passwords, a special character is mandatory to be inputted.
- c) In case of any further queries regarding Customs Duty e-Payments, please e-mail us at customs.gbg@idbi.co.in or call 022-66552981 / 2741 / 2570 or contact Government Business Relationship Managers posted at select branches.